

Sparkling Light Publisher

# Sparklinglight Transactions on Artificial Intelligence and Quantum Computing (STAIQC)



Website: https://sparklinglightpublisher.com/ ISSN (Online):2583-0732

# A Machine Intelligent Framework for Detection of Rice Leaf Diseases in Field Using IoT Based Unmanned Aerial Vehicle System

Sourav Kumar Bhoi<sup>a,#</sup>, Krishna Prasad K<sup>b</sup>., Rajermani Thinakaran<sup>c</sup>

<sup>a\*</sup>Post-Doctoral Research Fellow, Institute of Computer Science and Information Science, Srinivas University, Mangaluru-575001, Karnataka, India.

<sup>a</sup>Associate Professor, Institute of Computer Science and Information Science, Srinivas University, Pandeshwar, Mangaluru-575001, Karnataka,India

<sup>c</sup>Senior Lecturer, Faculty of Data Science and Information Technology (FDSIT), INTI International University, Nilai, Negeri Sembilan, Malaysia

### Abstract

Rice is an important food in our day-to-day life. It has rich sources of carbohydrates that are highly essential for body growth and development. Rice is an important crop in agriculture, where it enhances a country's economy. However, if rice plants are diseased and not monitored regularly then the crop in the field is wasted and it reduces the proper production rate. Therefore, there should be a mechanism which regularly monitors the crop in a field to detect any disease to rice plant. In this paper, a framework is proposed for identification of rice leaf disease using IoT based Unmanned Aerial Vehicle (UAV) system. Here, the UAV monitors an entire field, capture the images and sends the images to the machine intelligent cloud for detection of rice leaf diseases. The cloud is installed with a proposed stacking classifier that classify the diseased rice plant images received from UAV into different categories. The dataset of these rice leaf diseases is collected from Kaggle source. The performance of the stacking classifier installed at the cloud is evaluated using Python based Orange 3.26 tool. It is observed form the results that stacking classifier outperforms the conventional machine learning models in detecting the actual disease with a classification accuracy (CA) of 86.7%.

© 2022 STAIQC. All rights reserved.

Keywords: Rice, Disease Detection, IoT, UAV, Machine Learning, Stacking Classifier.

*E-mail address of authors: E-mail: skbhoi300@gmail.com*, krishnaprasadkcci@srinivasuniversity.edu.in, rajermani.thina@newinti.edu.my © 2022 STAIQC. All rights reserved.

Please cite this article as: Sourav Kumar Bhoi, Krishna Prasad K. and Rajermani Thinakaran (2022). A Machine Intelligent Framework for Detection of Rice Leaf Diseases in Field Using IoT Based Unmanned Aerial Vehicle System. *Sparklinglight Transactions on Artificial Intelligence and Quantum Computing (STAIQC)*, 2(1), 42-51. **ISSN (Online):2583-0732.** Received Date: 2022/06/12, Reviewed Date: 2022/06/25, Published Date: 2022/06/30.

## 1. Introduction

Rice is a food that is very much essential for human life. It has rich sources of carbohydrates that is very much essential to human body development. Rice crop is also important to country's economy development where the farmers in all the countries are mainly dependent on this crop [1,2]. However, due to climatic conditions and many environmental factors the rice plant is affected with many diseases [3]. So, there should be design or framework where the rice plant field is monitored periodically to check the happening of these diseases at any time duration in the life cycle of the rice plant.

UAV [4,5] is an application of drone technology where the UAVs are now mainly used for many purposes such as surveillance, loading and unloading, agriculture for sprinkling insecticide and pesticide, disaster management, etc. As the main purpose is surveillance, it motivated us to choose UAV in the framework, where the UAV in the field can capture the images, and using Internet of Things (IoT) it sends the image data to the cloud for storage and detection. Here, IoT [6-8] plays are important role as it is now the most demanding technology for users to use this sensor-based technology. IoT is connected with different sensors for measuring the physical environment and uses Internet capability to send these data to another node or network. Therefore, in this framework we have choses IoT as an important component for better data communication process.

Nowadays cloud computing [9,10] plays important role in providing many services to the users like platform computing, platform, infrastructure, software, etc. So, in this model as UAVs have limited power supply, storage and computational capability, the image data is forwarded to cloud for processing and storage. Therefore, cloud computing is an important component in this framework and design. Cloud is now becoming more intelligent to process the complex tasks using artificial technology (AI) technology. The AI technology has many algorithms for solving the classification, regression, and clustering problems. The algorithms mostly used in machine learning (ML) [11-27] are supervised, unsupervised, and hybrid. So, ML is also an important component of the proposed design where the classifier installed in the cloud will detect the actual disease.

The contributions to this paper are shown below:

- 1. A framework is proposed for identification of rice leaf disease using IoT based UAV system. Here, the UAV monitors an entire field, capture the images and sends the images to the machine intelligent cloud for detection of rice leaf diseases.
- The cloud is installed with a proposed stacking classifier that classify the diseased rice plant images received from UAV into different categories. The dataset of these diseases is collected from Kaggle source [3].
- The performance of the stacking classifier installed at the cloud is evaluated using Python based Orange 3.26 tool. It is observed from the results that proposed stacking classifier outperforms the conventional ML models in detecting the actual disease with a CA of 86.7%.

The remaining portions of the work are presented as follows. The next followings sections Section 2 to Section 5 discusses about related work, methodology, simulation and conclusion respectively.

### 2. Related Work

The related research to this work is discussed as follows. Ahmed et al. [28] studied the performance of ML techniques on detection of rice leaf disease. Ouhami et al. [29] studied the application of IoT, data fusion, and computer vision for rice disease detection. Kitpo et al. [30] et al. used drone and IoT for rice disease detection and mapping the position. Li et al. [31] recognized the rice images of UAV in capsule network. Rathore et al. [32] used convolution neural network for automatically recognizing and detecting the rice plant disease detection. Cai et al. [33] spotted the brown leaf sot severity in rice images collected from UAV. Crimaldi et al. [34] used UAVs to detect the plant diseases through neural network algorithm.

From the above study, it is found that very less work has been done in the area of machine intelligent cloud framework, where the cloud is installed with a best ML model for classification of leaf diseases. The computational capability of IoT and UAV is less therefore the computations in our model is processed in cloud.

## 3. Methodology

The system framework as shown in Fig. 1 mainly consists of the two layers such as device and cloud. In the device layer the main component is UAV that is controlled by a user or farmer over the rice field. The UAV has camera sensor which captures the rice plant images and by using IoT the images are sent to the cloud through base station (BS). The BS can send and receive the data wirelessly. The UAV uses the IoT for Internet capability to connect with the cloud. The UAV has limited computational and storage capability. The cloud node in the cloud layer is responsible for storage of rice plant images of a field and processing of these images for detection of rice plant diseases using stacking classifier. The cloud has high computational and storage capability. The cloud node and IoT based UAV use wireless communications for data communication.

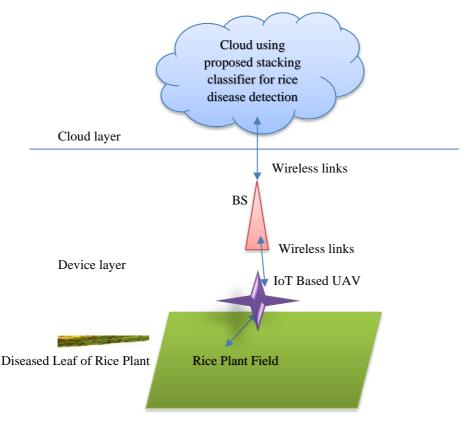


Fig. 1: System architecture framework

The step-by-step process for rice plant disease detection is stated below and shown in Fig. 2:

Step 1: The user starts the UAV for capturing the rice plant field images.

Step 2: The images are continuously sent to nearest BS using Internet.

Step 3: BS sent the images to the cloud for detection of rice plant disease.

Step 4: The cloud receives the images and store it in the local storage.

Step 5: Images are taken into the stacking classifier that is installed in the cloud node for detection or classification

of images. The stacking classifier model is clearly discussed below with representation in Fig. 3.

Step 6: The classifier label is: particular leaf disease

Step 7: The information is updated to the user through a warning message if these types of diseases are detected at cloud.

ISSN (Online):2583-0732

Step 8: The message is forwarded to the IoT based UAV through nearest BS for taking action in emergency.

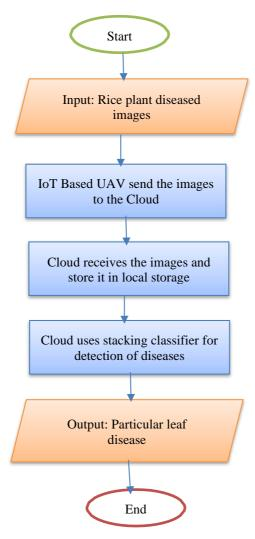


Fig. 2: Flowchart of complete proposed work

The stacking classifier is built by considering some existing ML models as shown in Fig. 3. The Logistic Regression here acts as the aggregator of all models and all other models are the data learners. The selection of these algorithms is based on the CA of these models which are quite high after testing these models through a standard dataset [3]. This hybridization helps to detect the diseases at more accuracy.

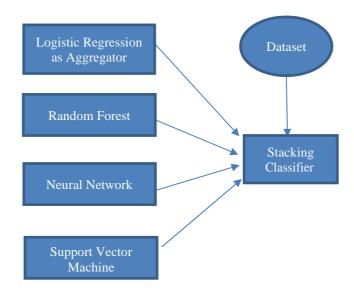


Fig. 3: Design of stacking classifier for installation at cloud

### 4. Simulation Results

The performance of the stacking classifier used in this framework is assessed using Python based Orange 3.26 tool [35]. The machine in which this performance is assessed has 8 GB RAM and 2.4 GHz processor speed with 64-bit Win-OS.

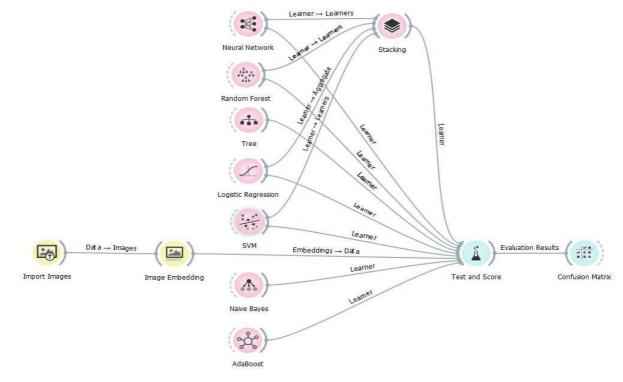


Fig. 4: Orange workflow setup diagram

The workflow of the orange tool is designed in Fig. 4. The default supervised machine learning models in the Orange tool are selected for this simulation. The stacking classifier is also built using the tool as shown in Fig. 4. The performance metric taken is CA = Number of Actuals Predicted Correctly / Total Number of Actuals. The training and testing size is kept to 80:20 with random sampling technique is used.

The dataset is collected from Kaggle source [3]. There are total 120 images in the dataset of which bacterial leaf blight (BLB), brown spot (BS), and leaf smut (LS) category of rice plant diseases have 40 images each. The images are trained and tested as per the default settings of each model in Orange tool [35]. In Fig. 5 the image category taken are shown. We assume that these images are taken from UAV as per our system architecture framework.



(a) BLB

(b) BS

(c) LS

Fig. 5: Sample images of different rice leaf plant disease [3]

Table 1 shows the CA comparison of ML models taken. It is observed from the results that proposed stacking classifier and other models shown in Table 1 serially show the CA of 0.713, 0.825, 0.796, 0.858, 0.742, 0.850, 0.729, and 0.867 respectively. So, from the CA values it is seen that proposed stacking classifier show better detection accuracy of 86.70% then other ML approaches. The comparison of CA of all models are clearly represented in Fig. 6. The confusion matrix (CM) of all the models for visualization of actuals and predicted are shown in Figures 7-14.

Sl. No.	Method	CA
1	Tree	0.713
2	Support Vector Machine	0.825
3	Random Forest	0.796
4	Neural Network	0.858
5	Naïve Bayes	0.742
6	Logistic Regression	0.850
7	AdaBoost	0.729
8	Proposed stacking classifier	0.867

Table 1: Comparison of CA of different ML models

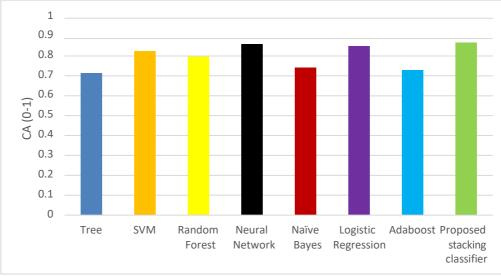


Fig. 6: Comparison of CA of all models

Predicted

		Bacterial leaf blight	Brown spot	Leaf smut	Σ
Actual	Bacterial leaf blight	59	7	14	80
	Brown spot	17	55	8	80
	Leaf smut	9	14	57	80
	Σ	85	76	79	240

Fig. 7: CM for decision tree

Predicted

		Bacterial leaf blight	Brown spot	Leaf smut	Σ
	Bacterial leaf blight	71	5	4	80
Actual	Brown spot	11	60	9	80
Act	Leaf smut	7	13	60	80
	Σ	89	78	73	240

Fig. 8: CM for random forest

		Predicted				
		Bacterial leaf blight	acterial leaf blight Brown spot Leaf smut			
	Bacterial leaf blight	76	2	2	80	
Actual	Brown spot	11	65	4	80	
Act	Leaf smut	9	14	57	80	
	Σ	96	81	63	240	

Fig. 9: CM for support vector machine

Predicted

		Bacterial leaf blight	Brown spot	Leaf smut	Σ
	Bacterial leaf blight	73	4	3	80
Actual	Brown spot	8	65	7	80
	Leaf smut	6	8	66	80
	Σ	87	77	76	240

Fig. 10: CM for logistic regression

Predicted

		Bacterial leaf blight Brown spot Leaf smut			Σ
	Bacterial leaf blight	72	6	2	80
Actual	Brown spot	19	57	4	80
	Leaf smut	11	20	49	80
	Σ	102	83	55	240

Fig. 11: CM for Naïve Bayes

Predicted

		Bacterial leaf blight	Brown spot	Leaf smut	Σ
Actual	Bacterial leaf blight	60	12	8	80
	Brown spot	12	58	10	80
	Leaf smut	10	13	57	80
	Σ	82	83	75	240

Fig. 12: CM for AdaBoost

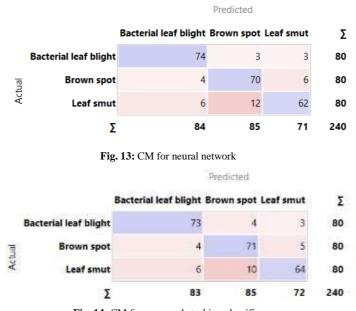


Fig. 14: CM for proposed stacking classifier

#### 5. Conclusion

A framework is proposed to identify rice plant disease using IoT based UAV system. Here, the UAV monitors the entire field, capture the images and sends the images to the machine intelligent cloud for detection of rice leaf diseases. The cloud is installed with a proposed stacking classifier that classify the diseased rice plant images received from UAV into different categories. The performance of the stacking classifier installed at the cloud is assessed using Python based Orange tool. It is observed from results that stacking classifier outperforms the conventional machine learning models in detecting the actual disease with a CA of 86.7%. In future, we will work in improving CA, proposing new hybrid models, and taking new large datasets for analysis.

#### References

- Jena, K. K., Bhoi, S. K., Mohapatra, D., Mallick, C., & Swain, P. (2021, November). Rice Disease Classification Using Supervised Machine Learning Approach. In 2021 Fifth International Conference on I-SMAC (IoT in Social, Mobile, Analytics and Cloud)(I-SMAC) (pp. 328-333). IEEE.
- [2] Bhoi, S. K., Jena, K. K., Panda, S. K., Long, H. V., Kumar, R., Subbulakshmi, P., & Jebreen, H. B. (2021). An Internet of Things assisted Unmanned Aerial Vehicle based artificial intelligence model for rice pest detection. *Microprocessors and Microsystems*, 80, 103607.
- [3] Rice Leaf Diseases Dataset, Retrieved June 24, 2022, from https://www.kaggle.com/datasets/vbookshelf/rice-leaf-diseases
- [4] Zeng, Y., Zhang, R., & Lim, T. J. (2016). Wireless communications with unmanned aerial vehicles: Opportunities and challenges. *IEEE Communications magazine*, 54(5), 36-42.
- [5] del Cerro, J., Cruz Ulloa, C., Barrientos, A., & de León Rivas, J. (2021). Unmanned aerial vehicles in agriculture: A survey. *Agronomy*, *11*(2), 203.
- [6] Atzori, L., Iera, A., & Morabito, G. (2010). The internet of things: A survey. *Computer networks*, 54(15),2787-2805.
- [7] Rose, K., Eldridge, S., & Chapin, L. (2015). The internet of things: An overview. The internet society (ISOC), 80(1), 1-50.
- [8] commonly IoTprotocols Retrieved Top 12 most used and standards. June 24. 2022. from https://www.techtarget.com/iotagenda/tip/Top-12-most-commonly-used-IoT-protocols-and-standards
- [9] Sadeeq, M. M., Abdulkareem, N. M., Zeebaree, S. R., Ahmed, D. M., Sami, A. S., & Zebari, R. R. (2021). IoT and Cloud computing issues, challenges and opportunities: A review. *Qubahan Academic Journal*, 1(2), 1-7.
- [10] Maray, M., & Shuja, J. (2022). Computation offloading in mobile cloud computing and mobile edge computing: survey, taxonomy, and open issues. *Mobile Information Systems*, 2022.
- [11] Bhoi, S. K. (2021). Prediction of diabetes in females of pima Indian heritage: a complete supervised learning approach. Turkish

ISSN (Online):2583-0732

Journal of Computer and Mathematics Education (TURCOMAT), 12(10), 3074-3084.

- [12] Bhoi, S. K., Mallick, C., Mohanty, C. R., & Nayak, R. S. (2022). Analysis of Noise Pollution during Dussehra Festival in Bhubaneswar Smart City in India: A Study Using Machine Intelligence Models. *Applied Computational Intelligence and Soft Computing*, 2022.
- [13] Bhoi, S. K., Mallick, C., Nayak, R. P., Mohapatra, D., & Jena, K. K. (2022). Estimating the Category of Districts in a State Based on COVID Test Positivity Rate (TPR): A Study Using Supervised Machine Learning Approach. In Advances in Distributed Computing and Machine Learning (pp. 469-478). Springer, Singapore.
- [14] Nayak, R. P., Sethi, S., Bhoi, S. K., Sahoo, K. S., & Nayyar, A. (2022). ML-MDS: Machine Learning based Misbehavior Detection System for Cognitive Software-defined Multimedia VANETs (CSDMV) in smart cities. *Multimedia Tools and Applications*, 1-21.
- [15] Bhoi, S. K., Mallick, C., & Mohanty, C. R. (2022). Estimating the Water Quality Class of a Major Irrigation Canal in Odisha, India: A Supervised Machine Learning Approach. *Nature Environment and Pollution Technology*, 21(2), 433-446.
- [16] Thomas, L., & Bhat, S. (2021). Machine Learning and Deep Learning Techniques for IoT-based Intrusion Detection Systems: A Literature Review. International Journal of Management, Technology and Social Sciences (IJMTS), 6(2),296-314.
- [17] Hussain, F., Hussain, R., Hassan, S. A., & Hossain, E. (2020). Machine learning in IoT security: Current solutions and future challenges. *IEEE Communications Surveys & Tutorials*, 22(3), 1686-1721.
- [18] Zantalis, F., Koulouras, G., Karabetsos, S., & Kandris, D. (2019). A review of machine learning and IoT in smart transportation. *Future Internet*, 11(4), 94.
- [19] Khattab, A., & Youssry, N. (2020). Machine learning for IoT systems. Internet of Things (IoT), 105-127.
- [20] Firouzi, F., Farahani, B., Ye, F., & Barzegari, M. (2020). Machine learning for iot. In *Intelligent Internet of Things* (pp. 243-313). Springer, Cham.
- [21] Mitchell, T., Buchanan, B., DeJong, G., Dietterich, T., Rosenbloom, P., & Waibel, A. (1990). Machine learning. Annual review of computer science, 4(1), 417-433.
- [22] Mitchell, T. M., & Mitchell, T. M. (1997). Machine learning (Vol. 1, No. 9). New York: McGraw-hill.
- [23] Zantalis, F., Koulouras, G., Karabetsos, S., & Kandris, D. (2019). A review of machine learning and IoT in smart transportation. *Future Internet*, 11(4), 94.
- [24] Jindal, M., Gupta, J., & Bhushan, B. (2019, October). Machine learning methods for IoT and their Future Applications. In 2019 International Conference on Computing, Communication, and Intelligent Systems (ICCCIS) (pp. 430-434). IEEE.
- [25] Adi, E., Anwar, A., Baig, Z., & Zeadally, S. (2020). Machine learning and data analytics for the IoT. *Neural Computing and Applications*, 32(20), 16205-16233.
- [26] Merenda, M., Porcaro, C., & Iero, D. (2020). Edge machine learning for ai-enabled iot devices: A review. Sensors, 20(9), 2533.
- [27] Ahmad, R., & Alsmadi, I. (2021). Machine learning approaches to IoT security: A systematic literature review. Internet of Things, 14, 100365.
- [28] Ahmed, K., Shahidi, T. R., Alam, S. M. I., & Momen, S. (2019, December). Rice leaf disease detection using machine learning techniques. In 2019 International Conference on Sustainable Technologies for Industry 4.0 (STI) (pp. 1-5). IEEE.
- [29] Ouhami, M., Hafiane, A., Es-Saady, Y., El Hajji, M., & Canals, R. (2021). Computer vision, IoT and data fusion for crop disease detection using machine learning: A survey and ongoing research. *Remote Sensing*, 13(13), 2486.
- [30] Kitpo, N., & Inoue, M. (2018, March). Early rice disease detection and position mapping system using drone and IoT architecture. In 2018 12th South East Asian Technical University Consortium (SEATUC) (Vol. 1, pp. 1-5). IEEE.
- [31] Li, Y., Qian, M., Liu, P., Cai, Q., Li, X., Guo, J., ... & Zhou, Z. (2019). The recognition of rice images by UAV based on capsule network. *Cluster Computing*, 22(4), 9515-9524.
- [32] Rathore, N. P. S., & Prasad, L. (2020). Automatic rice plant disease recognition and identification using convolutional neural network. *Journal of critical reviews*, 7(15), 6076-6086.
- [33] Cai, N., Zhou, X., Yang, Y., Wang, J., Zhang, D., & Hu, R. (2019). Use of UAV images to assess narrow brown leaf spot severity in rice. *International Journal of Precision Agricultural Aviation*, 2(2).
- [34] Crimaldi, M., Cristiano, V., Vivo, A. D., Isernia, M., Ivanov, P., & Sarghini, F. (2019, September). Neural network algorithms for real time plant diseases detection using UAVs. In *International Mid-Term Conference of the Italian Association of Agricultural Engineering* (pp. 827-835). Springer, Cham.
- [35] Orange. Retrieved June 24, 2022, from https://orangedatamining.com/

\*\*\*\*\*\*\*